Program Assessment Form (Non-Academic Program)

Nutrition and Health

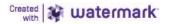




Table of Contents

| General Information | 1 |
|--|----|
| Standing Requirements | 2 |
| NMC Mission Statement & ESIP | 2 |
| Outcomes | |
| 2020-2021 Assessment Cycle | 4 |
| Means of Assessment and Success Criteria | 4 |
| Summary of Data Collected AND Use of Results | |
| Operational Plan | 10 |
| Status Report | |
| 2021-2022 Assessment Cycle | 11 |
| Means of Assessment and Success Criteria | 11 |
| Summary of Data Collected AND Use of Results | |
| Operational Plan | |
| Status Report | |
| 2019-2020 Assessment Cycle (Actual Cycle) | 14 |
| Means of Assessment and Success Criteria | 14 |
| Summary of Data | |
| Use of Results | |
| Status Report | |
| Use of Results | |
| Status Report | 15 |



General Information (Program Assessment Form (Non-Academic Program))



1

Standing Requirements

NMC MISSION STATEMENT & ESIP (COLUMN 1 OF THE 5-COLUMN MODEL)

NMC Mission Statement:Northern Marianas College, through its commitment to student learning, provides high quality, affordable and accessible educational programs and services for the individual and people of the Commonwealth.ESIP for EFNEP:EFNEP focuses on reaching the poorest of the poor by providing direct nutrition education to families to address the health disparities associated with hunger, malnutrition, poverty, and obesity.

OUTCOMES (COLUMN 2 OF THE 5-COLUMN MODEL)

2020-2024 Approved Outcomes

Increase Healthy Eating Index (HEI) Score

The HEI is used to measure diet quality in relation to key recommendations of the Dietary Guidelines for Americans. In 2017, the average change in HEI score nationally for EFNEPwas 6.02. For Tier 6, which includes Northern Marianas College, the 2017 HEI average change was 5.39. For the Northern Marianas College EFNEP, HEI scores increased by 1.9 in 2017, 1.8 in 2018, and .1 in 2019. The previous 5 Year Plan target of a 2 point increase each year was not met. We are focusing on increasing the score by 1 point each year from 2020-2024. WEBNEERS feedback report HEI change value is used to determine progress in this priority area. In the short term, new staff will be trained on the HEI and its relation to the key DGA recommendations. The team will work together to identify strengths and gaps in EFNEP delivery in relation to DGA key recommendations. We assume that by improving EFNEP direct nutrition education delivery to adults through the use of ESBA, HEI scores will improve.

Mapping

No Mapping

Increase physical activity

Although there was some improvement in this area in 2017 (target was 34% and 47% was attained), in2018 improvement decreased to 12% and to 13% in 2019. As a result of this, NMI EFNEP will continue tomake physical activity a priority area. EFNEP paraprofessionals will encourage participants to walk moreand talk about the health benefits that come with walking at least 10,000 steps a day and/or aiming for30 minutes of moderate physical activity a day. Improvements will be measured annually based on theWEBNEERS "improvement in physical activity". The new Food and Physical Activity Questionnaire will beused assess to improvements in this priority area a 3% increase will be the target for each year(2020-2024). NMI EFNEP has also started to use ESBA which we assume will help to increase physicalactivity among EFNEP participants.


Mapping

No Mapping

Nutrition and Health 07/27

PLO 1

At least 75% of EFNEP participants will improve in one or more Nutrition Practices.



2



Mapping

No Mapping

PLO₂

Average kcal of Solid Fat & Added Sugars, will decrease by 30 kcal.

Mapping

No Mapping

Nutrition and Health/Expanded Food and Nutrition Education (EFNEP) Outcome Set

EFNEP PLO 1

At least 75% of EFNEP participants will improve in one or more Nutrition Practices (e.g food safety, food resource management, diet quality, and food security).

Mapping

No Mapping

EFNEP PLO 2

Average kcal of Solid Fat & Added Sugars, will decrease by 30 kcal.

Mapping

No Mapping

EFNEP PLO 3 Increase Healthy Eating Index (HEI)

The HEI is used to measure diet quality in relation to key recommendations of the Dietary Guidelines for Americans. The team will work together to identify strengths and gaps in EFNEP delivery in relation to DGA key recommendations. We assume that by improving EFNEP direct nutrition education delivery to adults through the use of ESBA, HEI scores will improve.

Mapping

No Mapping

PLO 4 Increase Physical Activity

EFNEP paraprofessionals will encourage participants to walk more and talk about the health benefits that come with walking at least 10,000 steps a day and/or aiming for30 minutes of moderate physical activity a day. CNMI EFNEP has also started to use ESBA which we assume will help to increase physical activity among EFNEP participants.

Mapping

No Mapping



3



2020-2021 Assessment Cycle (2018-2019 Assessment Cycle)

MEANS OF ASSESSMENT AND SUCCESS CRITERIA (ASSESSMENT PLAN)

Mission Statement

NMC Mission Statement: Northern Marianas College, through its commitment to student learning, provides high quality, affordable and accessible educational programs and services for the individual and people of the Commonwealth.ESIP for EFNEP: EFNEP focuses on reaching the poorest of the poor by providing direct nutrition education to families to address the health disparities associated with hunger, malnutrition, poverty, and obesity.

Measures

Nutrition and Health/Expanded Food and Nutrition Education (EFNEP) Outcome Set

Outcome

Outcome: EFNEP PLO 1

At least 75% of EFNEP participants will improve in one or more Nutrition Practices (e.g food safety, food resource management, diet quality, and food security).

Measure: WEBNEERS Feedback Report

Direct - Other

Details/Description: Issued by National Office post-review annual Web-Based Nutrition Education

Evaluation and Reporting System (WEBNEERS) data submission. Outcome listed

under "Adult Checklists - Diet Quality."

Acceptable Target: At least 75% of Expanded Food and Nutrition Education Program (EFNEP)

participants will improve in one or more Diet Quality/Nutrition Practices.

Ideal Target: 90% of EFNEP participants will improve in one or more Diet Quality/Nutrition

Practices.

Implementation Plan

(timeline):

Personnel:

Entry and exit data is entered within a week of collection from EFNEP participants.

Key/Responsible

Nutrition Educators (Sami Birmingham-Babauta, Kathy Tenorio, and Rose Lazaro)

and Nutrition and Health Program Leader, Patty Coleman.

Outcome: EFNEP PLO 2

Average kcal of Solid Fat & Added Sugars, will decrease by 30 kcal.


Measure: WEBNEERS Feedback Report

Direct - Other

Details/Description: Compare to 2014 Web-Based Nutrition Education Evaluation and Reporting System

(WEBNEERS) Feedback Report data, and institutions average improvement

percentage among tier institutions, regionally, and nationally.





The reporting period to conduct Expanded Food and Nutrition Education Program

(EFNEP) classes is from Oct 1-Sept. 30. Completed data feedback reports are

usually ready in May of the following year.

Acceptable Target: At least 75% of EFNEP participants will decrease their average kcal intake of solid fat

and added sugars by 30 kcal.

Ideal Target: 90% of EFNEP participants will improve in one or more Nutrition Practices.

Implementation Plan

(timeline):

Entry and exit data is entered within a week of collection from EFNEP participants.

Key/Responsible Nutrition Educators (Sami Birmingham-Babauta, Kathy Tenorio, and Rose Lazaro)

Personnel: and Nutrition and Health Program Leader, Patty Coleman.

Outcome: EFNEP PLO 3 Increase Healthy Eating Index (HEI)

The HEI is used to measure diet quality in relation to key recommendations of the Dietary Guidelines for Americans. The team will work together to identify strengths and gaps in EFNEP delivery in relation to DGA key recommendations. We assume that by improving EFNEP direct nutrition education delivery to adults through the use of ESBA, HEI scores will improve.

Measure: Increase Healthy Eating Index (HEI)

Direct - Other

Details/Description: The HEI is used to measure diet quality in relation to key recommendations of the

> Dietary Guidelines for Americans. The Web-Based Nutrition Education Evaluation and Reporting System (WEBNEERS) feedback report provides an HEI score per client after completion of the Expanded Food and Nutrition Education Program

(EFNEP).

Acceptable Target: Increasing the HEI score by 1 point higher than the previous year's score (e.g. 2019

had a score of .1) each year from 2020-2024.

Ideal Target: An HEI score of 6.02 which is currently the national average

Implementation Plan

(timeline):

The CNMI's average HEI score is generated annually by WEBNEERS at the close of

the fiscal year.

Key/Responsible

Nutrition and Health Program Leader: Patty Coleman


Personnel: Nutrition and Health Extension Aides: Samantha Birmingham-Babauta, Kathy

Tenorio-Diaz, Rose Lazaro

Outcome: PLO 4 Increase Physical Activity

EFNEP paraprofessionals will encourage participants to walk more and talk about the health benefits that come with walking at least 10,000 steps a day and/or aiming for

30 minutes of moderate physical activity a day. CNMI EFNEP has also started to use ESBA which we assume will help to increase physical activity among EFNEP participants.





Measure: WEBNEERS Feedback Report - Improvement in Physical Activity

Indirect - Other

Details/Description: The Web-Based Nutrition Education Evaluation and Reporting System

(WEBNEERS) feedback report provides annual data on improvements made in physical activity for all participants in the Expanded Food and Nutrition Education

Generated annually at the end of each fiscal year when the feedback report from the

Program (EFNEP).

Acceptable Target: 3% increase each year for 2020-2024 from our 2019 baseline of 13% improvement

of physical activity.

Ideal Target: An increase to 37% which is currently the national average.

Implementation Plan

: National EFNEP Office is received.

(timeline):

Key/Responsible Nutrition and Health Program Leader: Patty Coleman

Personnel: Nutrition and Health Extension Aides: Samantha Birmingham-Babauta, Kathy

Tenorio-Diaz, Rose Lazaro

SUMMARY OF DATA COLLECTED AND USE OF RESULTS (ASSESSMENT FINDINGS OR COLUMNS 4 & 5 OF THE 5-COLUMN MODEL)

Finding per Measure

Nutrition and Health/Expanded Food and Nutrition Education (EFNEP) Outcome Set

Outcome

Outcome: EFNEP PLO 1

At least 75% of EFNEP participants will improve in one or more Nutrition Practices (e.g food safety, food resource management, diet quality, and food security).

Measure: WEBNEERS Feedback Report

Direct - Other

Details/Description: Issued by National Office post-review annual Web-Based Nutrition Education

Evaluation and Reporting System (WEBNEERS) data submission. Outcome listed

under "Adult Checklists - Diet Quality."

Acceptable Target: At least 75% of Expanded Food and Nutrition Education Program (EFNEP)

participants will improve in one or more Diet Quality/Nutrition Practices.

Ideal Target: 90% of EFNEP participants will improve in one or more Diet Quality/Nutrition

Practices.

Implementation Plan

(timeline):

Personnel:

Entry and exit data is entered within a week of collection from EFNEP participants.

Key/Responsible

Nutrition Educators (Sami Birmingham-Babauta, Kathy Tenorio, and Rose Lazaro)

and Nutrition and Health Program Leader, Patty Coleman.





Findings for WEBNEERS Feedback Report

Summary of Findings: In 2020, 97% of CNMI adult EFNEP participants improved in one or more diet

quality/nutrition practices.

In 2015, 87% of CNMI adult EFNEP participants improved in one or more diet

quality/nutrition practices.

In 2014, 65% of CNMI adult EFNEP participants improved in one or more diet

quality/nutrition practices.

Among institutions in the same finding tier, 88% of adult EFNEP participants

improved in one or more nutrition practicies.

Among EFNEP programs in Western Region states and territories, 93% of adult

EFNEP participants improved in one or more nutrition practices.

Nationally, 89% of adults improved.

Results: Acceptable Target Achievement: Exceeded; Ideal Target Achievement:

Exceeded

Recommendations: Consider increasing outcome to 100%

Reflections/Notes: Need to change the wording of this outcome so that it reflects diet quality

terminology that is now used in EFNEP reporting system.

Outcome: EFNEP PLO 2

Average kcal of Solid Fat & Added Sugars, will decrease by 30 kcal.

Measure: WEBNEERS Feedback Report

Direct - Other

Details/Description: Compare to 2014 Web-Based Nutrition Education Evaluation and Reporting System

(WEBNEERS) Feedback Report data, and institutions average improvement

percentage among tier institutions, regionally, and nationally.

The reporting period to conduct Expanded Food and Nutrition Education Program

(EFNEP) classes is from Oct 1-Sept. 30. Completed data feedback reports are

usually ready in May of the following year.

Acceptable Target: At least 75% of EFNEP participants will decrease their average kcal intake of solid fat

and added sugars by 30 kcal.

Ideal Target: 90% of EFNEP participants will improve in one or more Nutrition Practices.

Implementation PlanEntry and exit data is entered within a week of collection from EFNEP participants.



(timeline):

Key/Responsible

Personnel:

Nutrition Educators (Sami Birmingham-Babauta, Kathy Tenorio, and Rose Lazaro)

and Nutrition and Health Program Leader, Patty Coleman.

Findings for WEBNEERS Feedback Report

Summary of Findings: In 2020, average kcal of Solid Fat & Added Sugars of CNMI adult EFNEP

participants increased by 1.9 kcal.

In 2015, average kcal of Solid Fat & Added Sugars of CNMI adult EFNEP

participants decreased by 107 kcal.

In 2014, average kcal of Solid Fat & Added Sugars of CNMI adult EFNEP

particpants decreased by 1.2 kcal.

Among institutions in the same funding tier, decreased average kcal of Solid Fat

& Added Sugars by 78 kcal.

Among institutions in Western Region states and territories, average kcal of

Solid Fat & Added Sugars decreased by 32 kcal.

Nationally, average kcal of Solid Fat & Added Sugars decreased by 42 kcal.

Results: Acceptable Target Achievement: Not Met; Ideal Target Achievement: Moving

Away

Recommendations: Compare data across tier group that uses same curriculum to determine if

similar increases in SoFAS exists. FY 2020 tier data is not yet available.

The majority of EFNEP clients during this period were given the Eating Smart, Being Active (ESBA) lessons virtually due to face to face restrictions resulting from the COVID19 pandemic. ESBA is not designed to be delivered virtually.

This might have effected this outcome.

Reflections/Notes: Met with team to discuss possible reasons why this outcome was not met.

Consider the effect of the COVID19 pandemic restrictions and lockdowns on the

consumption of foods with high amounts of SoFAS.

Determine if this outcome target of 30kcal needs to be further reduced.

Outcome: EFNEP PLO 3 Increase Healthy Eating Index (HEI)

The HEI is used to measure diet quality in relation to key recommendations of the Dietary Guidelines for Americans. The team will work together to identify strengths and gaps in EFNEP delivery in relation to DGA key recommendations. We assume that by improving EFNEP direct nutrition education delivery to adults through the use of ESBA, HEI scores will improve.



Measure: Increase Healthy Eating Index (HEI)

Direct - Other

Details/Description: The HEI is used to measure diet quality in relation to key recommendations of the

Dietary Guidelines for Americans. The Web-Based Nutrition Education Evaluation and Reporting System (WEBNEERS) feedback report provides an HEI score per client after completion of the Expanded Food and Nutrition Education Program

(EFNEP).

Acceptable Target: Increasing the HEI score by 1 point higher than the previous year's score (e.g. 2019)

had a score of .1) each year from 2020-2024.

Ideal Target: An HEI score of 6.02 which is currently the national average

Implementation Plan

(timeline):

The CNMI's average HEI score is generated annually by WEBNEERS at the close of

the fiscal year.

Key/Responsible Nutrition and Health Program Leader: Patty Coleman

Personnel: Nutrition and Health Extension Aides: Samantha Birmingham-Babauta, Kathy

Tenorio-Diaz, Rose Lazaro

Findings for Increase Healthy Eating Index (HEI)

Summary of Findings: In 2020, the HEI score change for our CNMI participants is 7.5 (entry = 38.9 and

exit = 46.4)

Results: Acceptable Target Achievement: Exceeded; Ideal Target Achievement:

Exceeded

Recommendations: Continue to utilize the Eating Smart, Being Active curriculum while further

improving lesson delivery by the extension aides.

Reflections/Notes: A new curriculum - Eating Smart, Being Active - was introduced this year and

may have resulted in the significant increases of our HEI scores.

Outcome: PLO 4 Increase Physical Activity

EFNEP paraprofessionals will encourage participants to walk more and talk about the health benefits that come with walking at least 10,000 steps a day and/or aiming for


30 minutes of moderate physical activity a day. CNMI EFNEP has also started to use ESBA which we assume will help to increase physical activity among EFNEP participants.

Measure: WEBNEERS Feedback Report - Improvement in Physical Activity

Indirect - Other

Details/Description: The Web-Based Nutrition Education Evaluation and Reporting System

(WEBNEERS) feedback report provides annual data on improvements made in





physical activity for all participants in the Expanded Food and Nutrition Education

Program (EFNEP).

Acceptable Target: 3% increase each year for 2020-2024 from our 2019 baseline of 13% improvement

of physical activity.

Ideal Target: An increase to 37% which is currently the national average.

Implementation Plan

(timeline):

Generated annually at the end of each fiscal year when the feedback report from the

National EFNEP Office is received.

Key/Responsible Nutr

Personnel:

Nutrition and Health Program Leader: Patty Coleman

Nutrition and Health Extension Aides: Samantha Birmingham-Babauta, Kathy

Tenorio-Diaz, Rose Lazaro

Findings for WEBNEERS Feedback Report - Improvement in Physical Activity

Summary of Findings: In 2020, 88% of CNMI adult EFNEP participants improved in physical activity.

We aimed for a 3% increase each year for 2020-2024 from our 2019 baseline of

13% improvement of physical activity.

Results: Acceptable Target Achievement: Exceeded; Ideal Target Achievement:

Exceeded

Recommendations: Continue using the physical activity provided by the "Eating Smart, Being Active"

(ESBA) curriculum and supplementing with the ESBA-recommended "Walk Indoors with Leslie Sansone" YouTube videos when conducting virtual lessons.

Reflections/Notes: The new "Eating Smart, Being Active" curriculum incorporates physical activity

into each lesson which is a component the previous curriculum did not offer.

Overall Recommendations

Determine with team if there is a need to update targets and/or change outcomes based on the findings from this cycle.

Overall Reflection

Despite the very challenging times in 2020, N&H managed to meet 3/4 targets.

OPERATIONAL PLAN (THIS IS WHERE YOU CAN LINK AN OUTCOME TO AN ACTION PLAN WITH OR WITHOUT A SPECIAL BUDGET REQUEST.)

STATUS REPORT (THIS SIMPLY STATES THE STATUS OF YOUR OPERATIONAL PLAN.)





2021-2022 Assessment Cycle (2018-2019 Assessment Cycle)

MEANS OF ASSESSMENT AND SUCCESS CRITERIA (ASSESSMENT PLAN OR COLUMN 3 OF THE 5-COLUMN MODEL)

Mission Statement

NMC Mission Statement: Northern Marianas College, through its commitment to student learning, provides high quality, affordable and accessible educational programs and services for the individual and people of the Commonwealth.ESIP for EFNEP: EFNEP focuses on reaching the poorest of the poor by providing direct nutrition education to families to address the health disparities associated with hunger, malnutrition, poverty, and obesity.

Measures

2020-2024 Approved Outcomes

Outcome

Outcome: Increase Healthy Eating Index (HEI) Score

The HEI is used to measure diet quality in relation to key recommendations of the Dietary Guidelines for Americans. In 2017, the average change in HEI score nationally for EFNEP was 6.02. For Tier 6, which includes Northern Marianas College, the 2017 HEI average change was 5.39. For the Northern Marianas College EFNEP, HEI scores increased by 1.9 in 2017, 1.8 in 2018, and .1 in 2019. The previous 5 Year Plan target of a 2 point increase each year was not met. We are focusing on increasing the score by 1 point each year from 2020-2024. WEBNEERS feedback report HEI change value is used to determine progress in this priority area. In the short term, new staff will be trained on the HEI and its relation to the key DGA recommendations.

The team will work together to identify strengths and gaps in EFNEP delivery in relation to DGA key recommendations. We assume that by improving EFNEP direct nutrition education delivery to adults through the use of ESBA, HEI scores will improve.

Measure: HEI Score

Direct - Other

Details/Description: WEBNEERS feedback report HEI change value is used to determine progress in this

priority area.

Acceptable Target: We are focusing on increasing the score by 1 point each year from 2020-2024.

Ideal Target: 6.02

Implementation Plan

(timeline):

Key/Responsible

Personnel:

Outcome: Increase physical activity

Although there was some improvement in this area in 2017 (target was 34% and 47% was attained), in 2018 improvement decreased to 12% and to 13% in 2019. As a result of this, NMI EFNEP will continue to





make physical activity a priority area. EFNEP paraprofessionals will encourage participants to walk more and talk about the health benefits that come with walking at least 10,000 steps a day and/or aiming for 30 minutes of moderate physical activity a day. Improvements will be measured annually based on the WEBNEERS "improvement in physical activity". The new Food and Physical Activity Questionnaire will be used assess to improvements in this priority area a 3% increase will be the target for each year (2020-2024). NMI EFNEP has also started to use ESBA which we assume will help to increase physical activity among EFNEP participants.

Measure: Physical Activity

Direct - Other

Details/Description: EFNEP paraprofessionals will encourage participants to walk more and talk about

the health benefits that come with walking at least 10,000 steps a day and/or aiming

for 30 minutes of moderate physical activity a day.

Acceptable Target: 3% increase each year for 2020-2024

Ideal Target:

Implementation Plan

(timeline):

NMI EFNEP has also started to use ESBA which we assume will help to increase

physical activity among EFNEP participants.)

Key/Responsible

Personnel:

PL and extension agent

SUMMARY OF DATA COLLECTED AND USE OF RESULTS (ASSESSMENT FINDINGS OR COLUMNS 4 & 5 OF THE 5-COLUMN MODEL)

Finding per Measure

2020-2024 Approved Outcomes

Outcome

Outcome: Increase Healthy Eating Index (HEI) Score


The HEI is used to measure diet quality in relation to key recommendations of the Dietary Guidelines for Americans. In 2017, the average change in HEI score nationally for EFNEP was 6.02. For Tier 6, which includes Northern Marianas College, the 2017 HEI average change was 5.39. For the Northern Marianas College EFNEP, HEI scores increased by 1.9 in 2017, 1.8 in 2018, and .1 in 2019. The previous 5 Year Plan target of a 2 point increase each year was not met. We are focusing on increasing the score by 1 point each year from 2020-2024. WEBNEERS feedback report HEI change value is used to determine progress in this priority area. In the short term, new staff will be trained on the HEI and its relation to the key DGA recommendations.

The team will work together to identify strengths and gaps in EFNEP delivery in relation to DGA key recommendations. We assume that by improving EFNEP direct nutrition education delivery to adults through the use of ESBA, HEI scores will improve.

Measure: HEI Score

Direct - Other

Details/Description: WEBNEERS feedback report HEI change value is used to determine progress in this





priority area.

Acceptable Target: We are focusing on increasing the score by 1 point each year from 2020-2024.

Ideal Target: 6.02

Implementation Plan

(timeline):

Key/Responsible

Personnel:

Findings for HEI Score

No Findings Added

Outcome: Increase physical activity

Although there was some improvement in this area in 2017 (target was 34% and 47% was attained), in 2018 improvement decreased to 12% and to 13% in 2019. As a result of this, NMI EFNEP will continue to make physical activity a priority area. EFNEP paraprofessionals will encourage participants to walk more and talk about the health benefits that come with walking at least 10,000 steps a day and/or aiming for 30 minutes of moderate physical activity a day. Improvements will be measured annually based on the WEBNEERS "improvement in physical activity". The new Food and Physical Activity Questionnaire will be used assess to improvements in this priority area a 3% increase will be the target for each year (2020-2024). NMI EFNEP has also started to use ESBA which we assume will help to increase physical activity among EFNEP participants.

Measure: Physical Activity

Direct - Other

Details/Description: EFNEP paraprofessionals will encourage participants to walk more and talk about

the health benefits that come with walking at least 10,000 steps a day and/or aiming

for 30 minutes of moderate physical activity a day.

Acceptable Target: 3% increase each year for 2020-2024

Ideal Target:

Implementation Plan

(timeline):

NMI EFNEP has also started to use ESBA which we assume will help to increase

physical activity among EFNEP participants.)

Key/Responsible

Personnel:

PL and extension agent

Findings for Physical Activity

No Findings Added





Overall Recommendations

No text specified

Overall Reflection

No text specified

USE OF RESULTS

STATUS REPORT

OPERATIONAL PLAN (THIS IS WHERE YOU CAN LINK AN OUTCOME TO AN ACTION PLAN WITH OR WITHOUT A SPECIAL BUDGET REQUEST.)

STATUS REPORT (THIS SIMPLY STATES THE STATUS OF YOUR OPERATIONAL PLAN.)



2019-2020 Assessment Cycle (Actual Cycle) (ACTUAL Data)

MEANS OF ASSESSMENT AND SUCCESS CRITERIA

Mission Statement

NMC Mission Statement: Northern Marianas College, through its commitment to student learning, provides high quality, affordable and accessible educational programs and services for the individual and people of the Commonwealth.ESIP for EFNEP:EFNEP focuses on reaching the poorest of the poor by providing direct nutrition education to families to address the health disparities associated with hunger, malnutrition, poverty, and obesity.

Measures

SUMMARY OF DATA

Finding per Measure

Overall Recommendations

No text specified

Overall Reflection

No text specified

USE OF RESULTS

STATUS REPORT

USE OF RESULTS

STATUS REPORT